

SIR7000B Smart Stencil Storage Introduction

Feature

- Eye-catching indicator light, quickly find the storage location
- Convenient operation, PDA scanning can record the position
- Simple management, provide wired and wireless connection, fast connect with MES/ERP
- Durable, corrosion resistant material





SIR7000B Smart Stencil Storage Specification

Size	Max 2500*1500*800MM (Depends on Stencil Size)
Weight	About 150KG
Layers Storage Numbers	2 Layers(Max 3) Available 50 stencils/ Layer
Power	100W
Spacing	Available from 25-50MM Thickness Stencil
Connection Method	Wi-Fi/ Internet port
Function	Smart LED light with QR code each slot
Optional configuration	Top Running Indicator light Casters/ Foot cups



Smart Storage Material Preparation Process

Reels preparation flow chart Get the storage order PDA starts to go on shelves PDA scanning shelf code PDA scans warehouse the first Reel update Listing Scan location completed code PDA click to Location light finish is on YES Adjacent Scan new lights on All on empty shelves reels shelves warehouse lights on

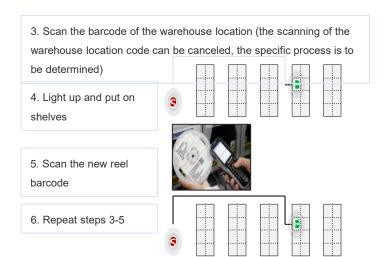
Reels preparation schematic diagram

1. Scan the barcode of the shelf



2. Scan the first Reel ID

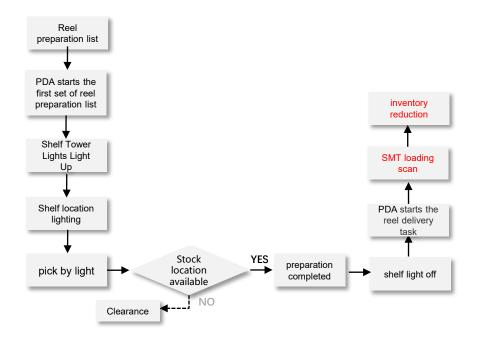




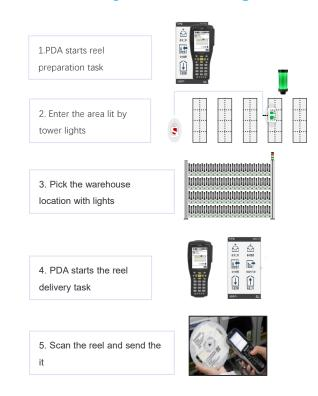


Smart Storage Material Delivery Process

Reel delivery flow chart



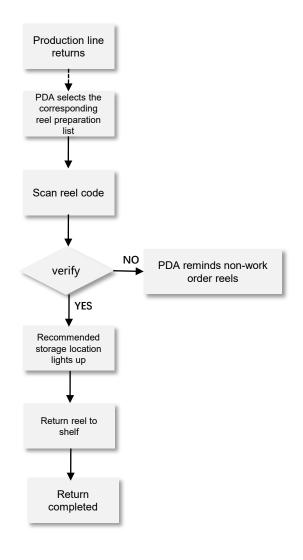
Reel delivery schematic diagram






Smart Storage Material Returned Process

Material returned flow chart



Material returned schematic diagram





SIR7000B Smart Stencil Storage Benefits

Storage					
Num	Project	Current	Improved	Result	Remark
1	Training	90days	2days	97%	97% reduction in personnel training days
2	Skill Requirements	Yes	No	100%	No personnel skill requirements, reduced by 100%
3	Impact of personnel changes	Yes	No	100%	The flow of personnel has no impact on the warehouse work
4	100 discs time- consuming	50mins	16mins	300%	Efficiency increased by 300%
5	Employees	8	3	63%	Reduce personnel by 63%



Best After-sales service



- Free Installation/ Training
- 1 day lead-time (spare parts)
- 1 Month customize solution





Welcome Inquiry

Please visit www.smthelp.com

Find us more https://www.facebook.com/autoinsertion

Know more our team https://cn.linkedin.com/in/smtsupplier

Welcome to our factory in Shenzhen China

See more machine working video, please Youtube Auto Insertion

Google Auto+insertion, to get more information

Looking forward to your email info@smthelp.com